

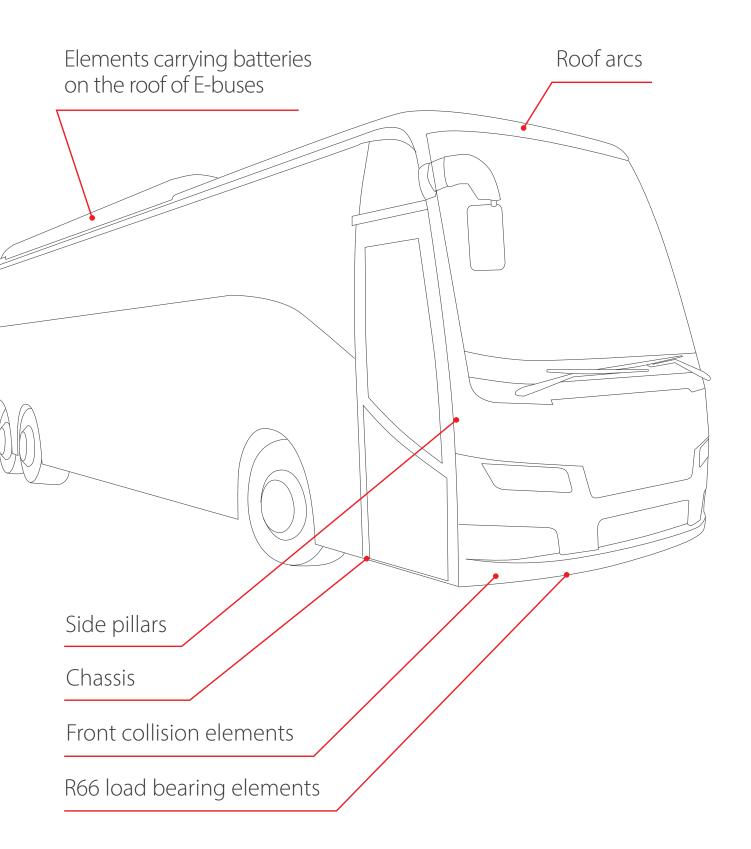


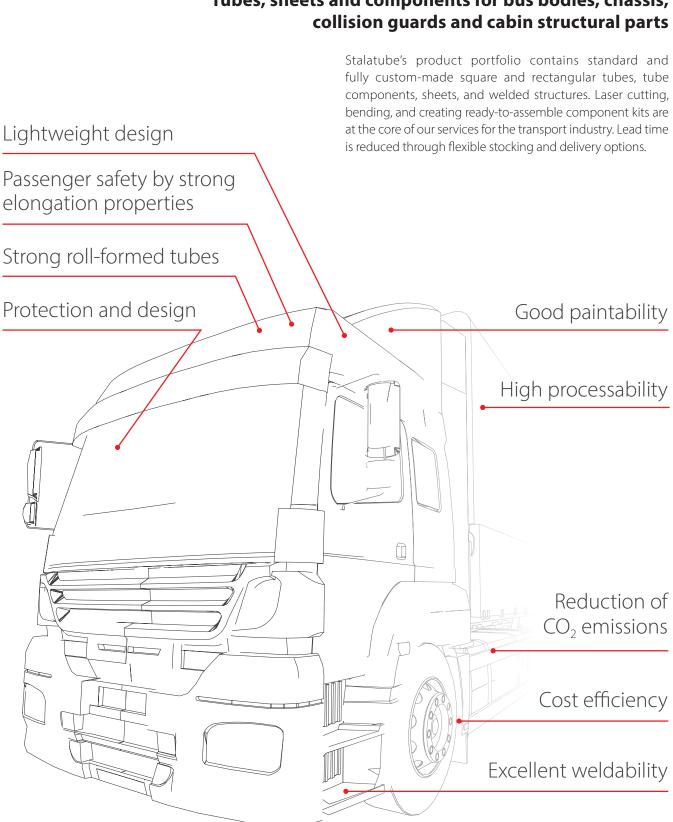
DATASHEET **METRIC**

Stainless steel lightweight solutions

for transportation industry

Stalatube stainless steel lightweight solutions





Tubes, sheets and components for bus bodies, chassis,

Stainless steel lightweight solutions

In transportation sector the ultimate goal is clear – lighter vehicles with lower CO_2 emissions paired with the very highest occupant safety. Stalatube's innovative high strength stainless steel materials and optimal vehicle structure design help achieve the weight reduction necessary as well as to meet CO_2 goals.

Achieve your carbon footprint goals

Stainless steel is 100 % recyclable. It is the most recycled material in the world, and its quality is preserved in the process. Using stainless steel decreases your own as well as your customer's carbon footprint.

About Stalatube

Stalatube is a manufacturer of highly developed stainless steel hollow sections, profiles and components. We are known worldwide as the leading provider of stainless steel solutions. With a global presence, in-depth material expertise and the world's widest product portfolio in stainless square and rectangular hollow sections, we help customers connect the most suitable product with their application or project - in even the most complex of cases. Our customizable, environmentally conscious solutions are here to build a better future. By co-operating with customers and investing in R&D, we believe anything can be achieved.

For over 50 years of pioneer work in the industry, we have built an international distribution network covering all continents and over 50 countries. Our head office and main production facility are in Finland, sales offices are in the Netherlands, Poland and USA, and a new production facility for further processed products in Poland. To assist you in being the best, we provide world-class stainless steel know-how, cuttingedge technology and a full range of professional services.

Stalatube – USE OUR STRENGTH!

Use our special consultation service

How to design the most lightweight vehicle body? Our team has a long technical experience and know-how in bus body design. Major savings in total weight of a vehicle can be achieved by optimizing the bus body structure. We are here to help our customers to choose the right materials and products to maximize the benefits by choosing stainless steel.

Tolerances

Cut to length service	4-18 m, tolerance -0/+20 mm
Precise cutting	20-9000 mm, tolerance \pm 1 mm ≥ 9000 mm, tolerance depends on the length
Angle cutting	30-90°, tolerance ±1°
Laser cutting	Tolerance ±0.5 mm



Mechanical properties

Mechanical pro	Mechanical properties of tubes											
Strength class	Steel grade	EN	UNS	Rp0.2 min. (MPa)	Rm min. (MPa)	A5 min. (%)						
Standard	4003	1.4003	S40977	320	450	10						
STALA400F	4003	1.4003	S40977	400	450	10						
Standard	DX2202/LDX2101	1.4062/1.4162	\$32202/\$32101	500	680	20						
STALA630D	DX2202/LDX2101	1.4062/1.4162	\$32202/\$32101	630	750	20						
STALA800	H800	1.4678	-	800	1000	25						
Sheets	4003	1.4003	S40977	280	450–650	20						
Sheets	LDX2101	1.4162	S32102	450	650-900	30						

Chemical composition

Chemical com	Chemical composition (% by mass, maximum values unless indicated otherwise)												
Steel grade	EN	UNS	с	Si	Mn	Р	S	N	Cr	Мо	Ni	Other	
4003	1.4003	S40977	0.030	1.00	1.50	0.040	0.015	0.030	10.5-12.5		0.30-1.00		
DX2202	1.4062	\$32202	0.030	1.00	2.00	0.040	0.010	0.16-0.28	21.5-24.0	0.45	1.00-2.90		
LDX2101	1.4162	S32101	0.040	1.00	4.00-6.00	0.040	0.015	0.20-0.25	21.0-22.0	0.10-0.80	1.35-1.70	Cu 0.10-0.80	
STALA800	1.4678	-	0.20-0.40	1.00	14.0-18.0	0.045	0.015	0.20-0.40	12.0-16.0	-	-	-	

Chemical composition and mechanical properties of material fulfill the standard EN 10088-2.

Ferritic EN 1.4003

Bundle tag

6

EN 1.4003 offers the benefits of more highly alloyed stainless steels such as strength, corrosion and abrasion resistance, durability and low maintenance. It is weldable and formable allowing it to be fabricated using conventional techniques. Ferritic is also cost-efficient choice.

Delivery condition	
Forming	Cold formed (roll-formed)
Welding process	Laser or HF
Weld condition	External weld bead removed
Bundle packing	
Plastic bands	
Tube marking	
Ink-jet marking on tube	Stalatube Oy made in Finland, steel grade, dimensions, coil number, production week/year,

welding operator

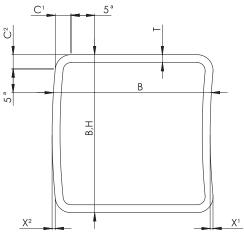
Dimensions, steel grade, surface condition, bundle

size, batch id, coil number, bundle number

Surface condition		
As welded (unpol)		
Tolerances (according to	EN 10219-2)	
Characteristic	Tolerance	
Outside dimensions, B and H	B,H < 100 mm: ± 1 %, min ± 0.5 mm B,H ≥ 100 mm: ± 0.8 %	
Concavity / Convexity	Max. 0.8 % with minimum of 0.5 mm	
Wall thickness, T	± 10 %	
Squareness of side	90°±1°	
External corner profile (C1, C2 or R)	1.6T - 2.4T	
Length	Standard length 6 m, tolerance 0/+20 mm	1)
Straightness	0.15 % of total length	
Twist	2 mm + 0.5 mm/m	

¹⁾ Exception from standard





 $^{\rm a}$ This dimension is maximum when measuring B or H and minimum when measuring T

COSPERFICIENT

Square		Weight [(g/m]					
НxВ	[mm]	1.5	2.0	2.5	3.0	4.0	5.0	6.0
20	20	0.810						
25	25	1.041	1.337					
30	30	1.272	1.645	1.993	2.316			
32	32	1.364	1.769	2.147	2.501			
35	35	1.503	1.953	2.378	2.778			
38	38	1.642	2.138	2.609	3.055	3.871		
40	40	1.734	2.261	2.763	3.240	4.117		
45	45	1.965	2.569	3.148	3.702	4.733		
50	50	2.196	2.877	3.533	4.164	5.349		
55	55	2.427	3.185	3.918	4.626	5.965		
60	60	2.658	3.493	4.303	5.088	6.581	7.973	
70	70		4.109	5.073	6.012	7.813	9.513	
75	75		4.417	5.458	6.474	8.429	10.283	
80	80		4.725	5.843	6.936	9.045	11.053	12.960
90	90			6.613	7.860	10.277	12.59	14.808
100	100				8.784	11.509	14.133	16.656

Sizes marked in **bold** are available in high-strength class STALA400F.

HIGH STRENGTH STALA 4005

7

Rectange	ular	Weight [kg/m]					
НxВ	[mm]	1.5	2.0	2.5	3.0	4.0	5.0	6.0
30	20	1.041	1.337					
40	20	1.272	1.645					
40	25	1.388	1.799	2.186				
40	30	1.503	1.953	2.378	2.778			
50	20	1.503	1.953					
50	25	1.619	2.107	2.571				
50	30	1.734	2.261	2.763	3.240			
50	40	1.965	2.569	3.148	3.702			
60	20	1.734	2.261					
60	30	1.965	2.569	3.148	3.702			
60	40	2.196	2.877	3.533	4.164	5.349		
60	50		3.185	3.918	4.626	5.965		
70	40		3.185	3.918	4.626	5.965		
70	50		3.493	4.303	5.088	6.581		
80	30		3.185	3.918	4.626			
80	40		3.493	4.303	5.088	6.581		
80	50		3.801	4.688	5.550	7.197		
80	60		4.109	5.073	6.012	7.813	9.513	
100	30		3.801	4.688	5.550			
100	40		4.109	5.073	6.012	7.813		
100	50		4.417	5.458	6.474	8.429		
100	60		4.725	5.843	6.936	9.045	11.053	
100	80			6.613	7.860	10.277	12.593	14.808
120	40		4.725	5.843	6.936	9.045		
120	60				7.860	10.277	12.593	
120	80				8.784	11.509	14.133	16.656

Sizes marked in **bold** are available in high-strength class STALA400F.

Lean Duplex EN 1.4062, 1.4162

EN 1.4062 and EN 1.4162 grades answer to the most demanding needs by offering a superior combination of high strength and elongation, corrosion resistance and lowered life cycle costs.

Delivery condition	
Forming	Cold formed (roll-formed)
Welding process	TIG/Plasma, Laser or HF
Weld condition	External weld bead removed
Bundle packing	

Plastic bands

Tube marking	
Ink-jet marking on tube	Stalatube Oy made in Finland, steel grade, dimensions, coil number, production week/year, welding operator
Bundle tag	Dimensions, steel grade, surface condition, bundle size, batch id, coil number, bundle number

Surface condition

8

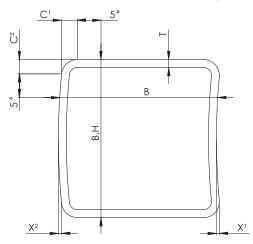
Brushed (Stalazzo), when tube dimension is \leq 100x100x6 mm

As welded (unpol), when tube dimension is > 100x100x6 mm

Duplex is optimal material used in side pillars, roof arcs, R66 structures and collision guard elements. It can be combined with other materials such as ferritic EN 1.4003.

Tolerances (according to EN	10219-2)	
Characteristic	Tolerance	
Outside dimensions, B and H	B,H < 100 mm: ± 1 %, min ± 0.5 mm B,H ≥ 100 mm: ± 0.8 %	
Concavity / Convexity (X ¹ /X ²)	Max. 0.8 % with minimum of 0.5 mm	
Wall thickness, T	± 10 %	
Squareness of side	90° ± 1°	
External corner profile, C1, C2 or R	$B+H \le 200 \text{ mm: } 1.6T - 2.4T$ B+H > 200 mm and $T \le 4 \text{ mm:}$ 2.0T - 3.0T B+H > 200 mm and T > 4 mm: 1.6T - 2.4T	1)
Length	Standard length 6 m, tolerance 0/+20 mm	1)
Straightness	0.15 % of total length	
Twist	2 mm + 0.5 mm/m	

¹⁾ Exception from standard



 $^{\rm a}$ This dimension is maximum when measuring B or H and minimum when measuring T

Square		Weight	[kg/m]					
НxВ	[mm]	1.5	2.0	2.5	3.0	4.0	5.0	6.0
25	25	1.055	1.355					
30	30	1.289	1.667	2.019				
32	32	1.382	1.792	2.175				
35	35	1.523	1.979	2.409				
38	38	1.663	2.166	2.643				
40	40	1.757	2.291	2.799	3.282			
45	45	1.991	2.603	3.189	3.750			
50	50	2.225	2.915	3.579	4.218	5.419		
55	55	2.459	3.227	3.969	4.686			
60	60	2.693	3.539	4.359	5.154	6.667		
70	70		4.163	5.139	6.090	7.915		
75	75		4.475	5.529	6.558	8.539		
80	80		4.787	5.919	7.026	9.163	11.197	
90	90			6.699	7.962	10.411	12.757	
100	100			7.479	8.898	11.659	14.317	16.872
120	120				10.770	14.155	17.437	20.616
150	150				13.578	17.899	22.117	26.232

Rectangular Weigh		nt [kg/m]						
НxВ	[mm]	1.5	2.0	2.5	3.0	4.0	5.0	6.0
30	20	1.055						
40	20	1.289	1.667					
40	30	1.523	1.979	2.409				
50	20	1.523	1.979					
50	25	1.640	2.135	2.604				
50	30	1.757	2.291	2.799				
50	40	1.991	2.603	3.189	3.750			
60	20	1.757	2.291					
60	30	1.991	2.603	3.189				
60	40	2.225	2.915	3.579	4.218	5.419		
60	50	2.459	3.227	3.969	5.154	6.043		
70	50	2.693	3.539	4.359	5.154	6.667		
80	30	2.459	3.227	3.969	4.686			
80	40	2.693	3.539	4.359	5.154	6.667		
80	60		4.163	5.139	6.090	7.915		
100	30		3.851	4.749	5.622			
100	40		4.163	5.139	6.090	7.915		
100	50		4.475	5.529	6.558	8.539		
100	60		4.787	5.919	7.026	9.163	11.197	
100	80		5.411	6.699	7.962	10.411	12.757	
120	40		4.787	5.919	7.026	9.163		
120	60			6.699	7.962	10.411	12.757	
120	80			7.479	8.898	11.659	14.317	
150	100				11.238	14.779	18.217	21.552
200	100				13.578	17.899	22.117	26.232

All dimensions are available in steel grade 1.4162. Maximum thickness for steel grade 1.4062 is 5 mm.

HIGH STRENGTH STALAG30D

Sizes marked in **bold** are available in high-strength class STALA630D.

All dimensions are available in steel grade 1.4162. Maximum thickness for steel grade 1.4062 is 5 mm.

Sizes marked in **bold** are available in high-strength class STALA630D.

9

STALA800 en 1.4678

EN 1.4678 has exceptional combination of high strength and elongation. The material can absorb huge amount of energy in case of an accident which makes it ideal material for rollover structures and collision guards. STALA800 is optimal combination of mechanical properties and corrosion resistance. Coating is recommended.

Delivery condition					
Forming	Cold formed (roll-formed)				
Welding process	TIG/Plasma, Laser or HF				
Weld condition	External weld bead removed				

Bundle packing

Plastic bands

Tube marking					
Ink-jet marking on tube	Stalatube Oy made in Finland, steel grade, dimensions, coil number, production week/year, welding operator				
Bundle tag	Dimensions, steel grade, surface condition, bundle size, batch id, coil number, bundle number				

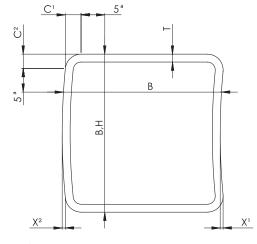


As welded (unpol)

Tolerances (according to EN 10219-2)					
Characteristic	Tolerance				
Outside dimensions, B and H	B,H < 100 mm: ± 1 %, min ± 0.5 mm B,H ≥ 100 mm: ± 0.8 %				
Concavity / Convexity (X ¹ /X ²)	Max. 0.8 % with minimum of 0.5 mm				
Wall thickness, T	± 10 %				
Squareness of side	90° ± 1°				
External corner profile, C1, C2 or R	1.6T – 2.4T				
Length	Standard length 6 m, tolerance 0/+20 mm	1)			
Straightness	0.15 % of total length				
Twist	2 mm + 0.5 mm/m				

¹⁾ Exception from standard

Square		Weight	[kg/m]			
НxВ	[mm]	1.5	2.0	2.5	3.0	3.5
25	25	1.05				
30	30	1.29	1.67			
32	32	1.38	1.79			
35	35	1.52	1.98	2.41		
40	40	1.76	2.29	2.80	3.28	
45	45	1.99	2.60	3.19	3.75	
50	50	2.22	2.91	3.58	4.22	4.83
55	55	2.46	3.23	3.97	4.69	5.38
60	60	2.69	3.54	4.36	5.15	5.92
70	70		4.16	5.14	6.09	7.02
75	75		4.47	5.53	6.56	7.56
80	80			5.92	7.03	8.11
90	90			6.70	7.96	9.20
100	100			7.48	8.90	10.29



 $^{\rm a}$ This dimension is maximum when measuring B or H and minimum when measuring T

Rectang	ular	Weight	[kg/m]			
НхВ	[mm]	1.5	2.0	2.5	3.0	3.5
30	20	1.05				
40	20	1.29	1.67			
40	30	1.52	1.98	2.41		
50	20	1.52	1.98			
50	25	1.64	2.13	2.60		
50	30	1.76	2.29	2.80		
50	40	1.99	2.60	3.19	3.75	
60	20	1.76	2.29			
60	30	1.99	2.60	3.19	3.75	
60	40	2.22	2.91	3.58	4.22	4.83
60	50	2.46	3.23	3.97	4.69	5.38
70	50	2.69	3.54	4.36	5.15	5.92
80	30	2.46	3.23	3.97	4.69	5.38
80	40	2.69	3.54	4.36	5.15	5.92
80	60		4.16	5.14	6.09	7.02
100	30		3.85	4.75	5.62	
100	40		4.16	5.21	6.17	7.11
100	50		4.47	5.53	6.56	7.56
100	60		4.79	5.92	7.03	8.11
100	80		5.41	6.70	7.96	9.20
120	40		4.79	5.92	7.03	8.11
120	60			6.70	7.96	9.20
120	80			7.48	8.90	10.29

Ferritic and duplex sheets

Delivery condi		Bundle packing			
Forming	Forming Hot or cold		Wooden	Wooden pallets	
	1				
Tolerances					
EN ISO 9444-2 h	ot rolled	EN ISO 9445-2 cold rolled			
Ferritic sheets	EN 1.4003	Lea	an Duplex s	heets EN 1.4162	
W x L [mm]	Thickness [mm]	w	x L [mm]	Thickness [mm]	
	1.0		1500 x 3000	3.0	
	1.2	1		4.0	
	1.5	15		5.0	
	2.0			6.0	
1250 x 2500	3.0				
and 1500 x 3000	4.0				
	5.0				
	6.0				
	8.0				
	10.0				

Tailor-made products

SPECIAL DIMENSIONS BY REQUEST

Tailor-made products Versatile design possibilities Stocking service Short delivery time High energy absorption properties Special dimensions can be ordered by request



The best stainless steel solutions to answer your needs.

Over the past 50 years, we've gained the expertise, created the world's widest range of hollow sections and developed a global distribution network to be able to serve you in all corners of the globe, even in the most demanding projects and applications.

Stalatube Oy Taivalkatu 7, 15170 Lahti FINLAND | Tel. +358 3 882 190 | sales@stalatube.com | stalatube.com

